Allstyle

Complete Aluminium Glazing System



Aluminium Windows, Doors and Conservatories

Aluminium is a high strength and lightweight material that is used in every facet of the modern construction industry. From patio doors for homes to curtain walling in large commercial buildings - Allstyle manufacture products for all applications in an almost limitless range of styles and colours to suit any project.

The polyamide thermal break in our products achieves excellent thermal insulation and meets building regulations Part L with considerably reduced u-values.

Contact your installer today to discuss your next building or home improvement project.









The strength to weight ratio of aluminium allows us to construct frames with slim profiles that look neat and tidy in appearance but allow a lot of natural light into your property. We can also create larger frames in aluminium to reduce sightlines and help you make the most of the view out of your home.

Aluminium Window Systems

Aluminium is a smart choice for any renovation or homebuilding project. It combines strength and durability in a lightweight material and slim frames, offering clean designs that allow light to flood into your home.

Made to measure, our windows can be manufactured for a variety of glazing solutions including fixed windows, side hung, top hung, open out, tilt and turns, angled windows and bay windows. They are all appropriate for both residential and commercial applications



Our windows are fitted with multi-point steel locking mechanisms that exceed British Standards for security. Night vents are lockable and key locking handles are supplied on all opening lights.



Allstyle windows and doors are thermally efficient, contributing to a reduction in the cost of heating bills. Warmth and comfort are built in to our window systems.



We are able to manufacture our window products in any RAL colour and with a matt finish. We can provide dual colour RAL coating if you need different colours inside and outside too.



Our aluminium frames will never rot, rust, peel or flake, making them maintenance free. We offer our windows with a 10 year guarantee for your peace of mind - Allstyle windows are a sound investment.




We have a choice of masked trickle ventilation with an integrated head, ensuring that the stylish and slim look of aluminium windows will not be disrupted by visible trickle vent canopy hoods.












Bespoke solutions


As one of the UK's largest and most experienced manufacturers, the Allstyle team has a wide knowledge base and a vast combined experience in the design and production of a range of truly bespoke glazing solutions.

Contact your local supplier via the details on the reverse of this brochure for assistance with your next home improvement, rennovation or building project.









Tilt & Turn Windows

For those looking for a sleek design that can give both excellent ventilation and a much larger opening potential, the Allstyle Tilt and Turn is the way forward.

Opening in, Tilt and Turn windows are perfect for a balconies and low level glazing where an open out window just won't do.
Larger apertures are also possible with Tilt and Turn.

Tilt and Turns are available with all of the same matching finishes and fixtures as our other window and door systems.






Sliding Patio Doors

Allstyle manufacture aluminium sliding patio doors that will give you a room with a view. By using aluminium, our patio doors can span huge glazed areas with fewer sightlines - more glass and less frame allows more natural light to pass through and for you to make the most of a great view - they are perfect for balconies.

We construct our doors from profiles with a thermal break. Robust sections enable the creation of large passageways, providing maximum natural light and panoramic views. Moveable panels that slide to the left or right sit within an outer frame and this system offers excellent flexibility - with a range of combinations that can save space and improve the aesthetic of your home.




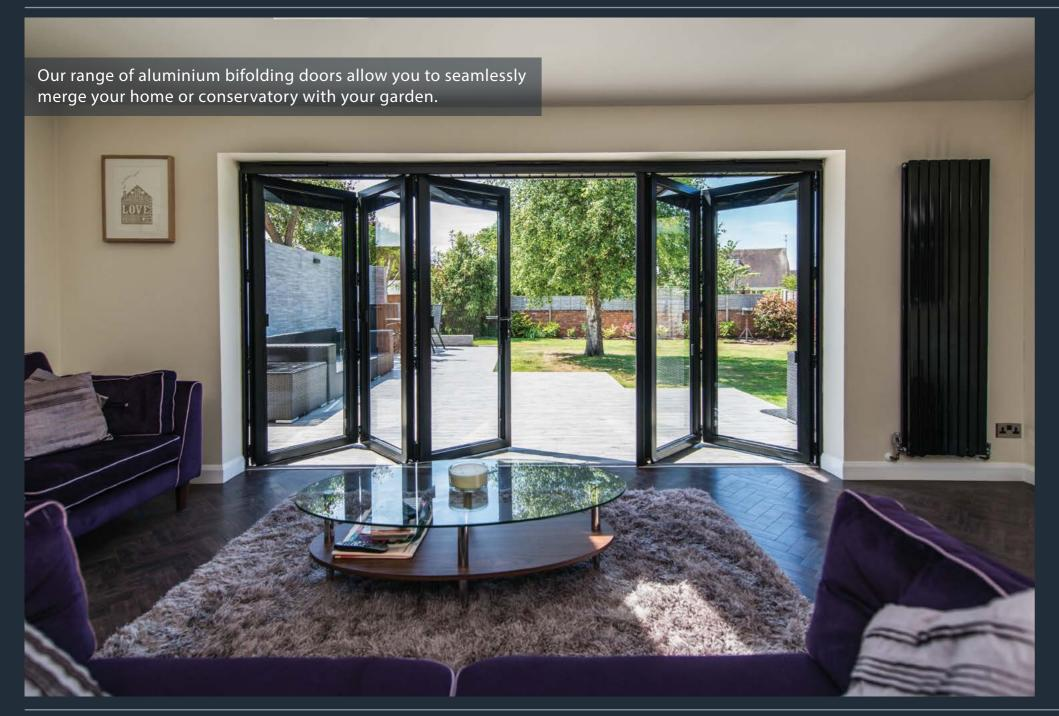




Key features of our sliding patio doors:

- Designed for use as fixed lights & horizontal sliding doors in domestic and commercial applications.
- Weight limit 200Kg. Height limit 2550mm.
- 2, 3, 4 and 6 door panels available.
- Doc L 2010 compliant.
- All applications are internally glazed with square beads.
- Polyamide thermal break allowing dual colour option.
- Depth of Frame: Two track 99mm and three track 155mm.
- Glazing options from 4mm to 28mm.
- Available in a huge range of powder coated paint colours and finishes.






Bifolding Doors

Allstyle bifold doors are manufactured from slim thermally broken aluminium profiles which provide strength and security, allowing you to fold and slide the panels back to the left or right and open up an unobstructed wide opening to a patio, garden or outside space.

Folding doors for internal use can be specified with a low threshold or a rebated track so that two floor levels can remain constant. Our Visofold aluminium folding door has a 20mm low threshold which can be sunk into the floor.

- Reduced sightlines.
- Square or rounded edge profile options.
- Fabricated using mitred corners
- Marine grade powder coat available
- U Value: 1.7W/m²K
- Frame Width: 102.5mm
- Frame Depth: 70mm
- Glass: 28mm double/triple glazed
- Max o/a height (per sash): 2500mmMax o/a width (per sash): 1200mm
- Max Sash Weight: should not exceed 100kg
- Doc L 2010: Yes







Aluminium Window Flexible Design Systems

Allstyle bi-folding doors take up much less room than Alstrainium i ela sin avitthoute for a extenovation en la liding project. It com strepathang dure bility in a light weight material and aligh to flood into your home.

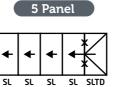
Made to measure our windows can be manufactured for a variety of glazing solutions including fixed windows side hung, top hung, open out, sash windows tilt and turns, mum panel width of 120 mm. Haffic doors can hinge and down windows the side of the side of

These door arrangements are shown opening to the

left but are also available opening to the right, and inwards of British Standards for security. Key locking handles are supplied on all opening lights.







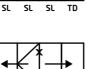


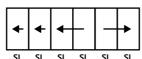




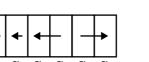
Key






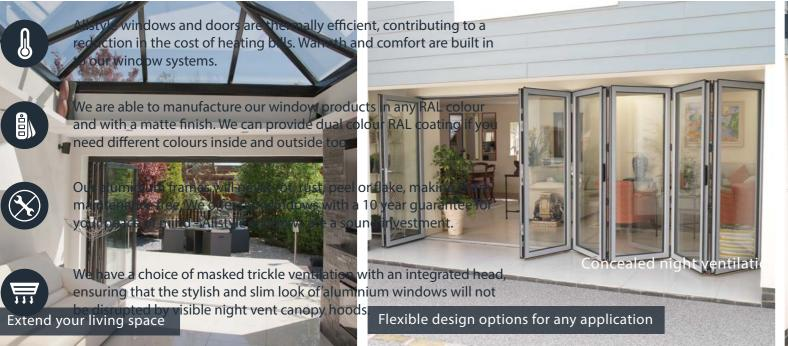


















Integrated blinds can be installed within our sealed glass units. These blinds are operated with magnetised blocks that are pushed. Simply slide blocks up and down their rails at the side to adjust the blinds.



A range of handle colour choices are available - chrome, satin silver, black, gold and white, which will complement your home beautifully. With key locking handles as standard, you can be assured of security as well as style.



We are able to powder coat to any RAL colour in both single and dual colour, and can supply a matt finish. A marine grade powder coat is also available if required.



Bifolds are available with threshold and cill options too, allowing you to seamlessly blend inside and out. Choose from a rebated (weathered) threshold or low thresher and cills.

Lanterns & Rooflights

Whether you are replacing an existing roof or are in the process of building a new extension, a lantern roof from Allstyle is an ideal way to draw more natural light into your room.

Our lanterns offer exceptional benefits unmatched by any other roof on the market. The internal and external design complements any home whilst flooding any room with maximum natural light.



Ultra slim frames are achieved with the impressive strength to weight ratio of aluminium and ensure that sightlines are minimal. As our rooflights are fully aluminium, with no plastic caps, bosses or hoods, we can design roofs in any RAL colour to complement existing or additional home improvements made in aluminium.

The thermal insulation in an aluminium roof will ensure that your room is comfortable all year round. You will also reduce the risk of condensation and cloudiness.









Conservatory Structures

The classic conservatory is a great way of creating extra living space without extending your home. They traditionally offer a great vantage point to enjoy a garden as they contain more glass than wall space.

Orangeries are also great for creating more living space. They are both traditional and contemporary - with brick pillars, they tend to have more wall than glass which makes them a more private room than a conservatory.

We can create a conservatory extension to fit most spaces. Create naturally light and airy spaces with an Allstyle conservatory. They are available in a huge range of colours and designs - there is a suitable solution for any project.

Our conservatory roof systems are made to excellent standards and are very well thought-out. By offering options for tackling difficult sites where box gutters and other features are required, we consistently come up with innovative solutions to design problems.



The strength to weight ratio of aluminium allows us to construct frames with slim profiles that look neat and tidy in appearance but allow a lot of natural light into your property. We can also create larger frames in aluminium to reduce sightlines and help you make the most of your home.

Allstyle doors are manufactured from slim thermally broken aluminium profiles which provide strength and security, allowing you to fold and slide the panels back to left or right and open up an unobstructed wide opening to a patio or garden.

Folding doors can be specified with a rebated or low thresher so that two floor levels can remain constant.

For more information, contact:

